

Project Type: Model:

## Peeper-SM80

## 15W Fixed Surface Mounted Downlight



Luminaire Finishes

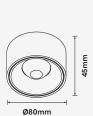
White (WH)

Black (BK)

Interchangeable Baffle Finishes

White (WH)







LED surface mounted architectural luminaire series providing symmetrical, low-glare light distribution in a high quality manufactured fitting.

The Peeper LED surface mounted series offers efficient performance with a minimal designed body and a symmetrical distribution to suit a wide range of applications thanks to its unique optical lens. Offered in white or black colour options to suit applications ranging from residential to commercial fitouts and utilises a DOB LED. A wide range of colour temperatures and dimming options from Mains dimmable through to DALI-2 and Bluetooth. Peeper-SM series offers a 5 year warranty.

- Luminaire wattage: 15W (System)
- Luminous flux: 865-910Lm<sup>2</sup>
- Luminaire efficacy: 57.66Lm/W<sup>1</sup>
- Correlated colour temperature: 3000K, 4000K
- Colour rendering index: >903
- Mac-Adams Ellipse: 3-SDCM
- LED type: Lumens DOB LED
- Glare control: <19
- Symmetrical distribution: 35°
- Outer trim Ø80mm x Height 45mm
- Ingress protection rating: IP54
- Luminaire finishes: White, Black
- Baffle options: White, Black • Longevity: >50,000Hrs L80 B10
- Driver: Mains dimmable as standard
- Dimming: DALI-2, BLE (basicDIM Wireless / Casambi) on request<sup>4</sup>
- Weight: 280g (including driver)
- Warranty: 5 years<sup>5</sup>

| Model                 | LED<br>Output <sup>2</sup> | Luminous<br>Flux <sup>2</sup> | System<br>Wattage | ССТ   | CRI <sup>3</sup> | Distribution |
|-----------------------|----------------------------|-------------------------------|-------------------|-------|------------------|--------------|
| PEEPER-SM80-15W-3K-35 | 1250Lm                     | 865Lm                         | 15W               | 3000K | >90              | 35°          |
| PEEPER-SM80-15W-4K-35 | 1315Lm                     | 910Lm                         | 15W               | 4000K | >90              | 35°          |

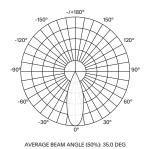
For MAINS dimming add suffix MD For DALI-2 dimming add suffix D For BLUETOOTH dimming add suffix BT

Example product order code configuration: Peeper-SM80-15W-3K-35-MD-(WH/WH)

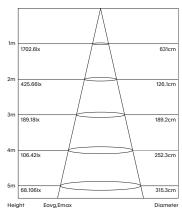
| Model       |   | Wattage |   | CCT |   | Distribution |   | Driver |   | Luminaire Finish / Baffle Finish |
|-------------|---|---------|---|-----|---|--------------|---|--------|---|----------------------------------|
| PEEPER-SM80 | + | 15W     | + | 3K  | + | 35           | + | MD     | + | WH/WH                            |

## Light Distribution

PEEPER-SM80-15W-3K-35



## Cone Diagram



- 1 Luminaire efficacy based on CCT 3000K; CCT variation will alter efficacy
- 2 +/- 10% stated initial LED and luminous flux tolerance
- 3 Colour Rendering Index; >90 Standard (Lumens DOB LED series) 4 Charges apply for non-standard colour/s and dimming options
- 5 Five year manufacturer's warranty covering product defects and performance deficiencies